



Offered by Marine Education Support and Safety Operations (MESSO), Texas A&M University at Galveston (TAMUG)

Cost of the R/V Trident for Research Expeditions:

TAMUG/TAMU Rates:

- \$5500 per 24hr day (Includes: boat rental, fuel for 24hrs at cruise speed of 15kts, food for 12, crew, maintenance cost recovery) (A cook is an extra \$300 per day)
- Or \$2500 per day plus actual fuel usage (Includes, boat rental, food for 12, crew, maintenance cost recovery) (A cook is an extra \$300 per day) MOB/ DE-MOB \$175 per hour.
- \$250 per hour for offshore day trip (10hr min, includes, fuel, boat rental, food (Lunch), crew, maintenance cost recovery,)
- \$175 per hour inshore trip (1hr min, includes, fuel, boat rental, crew, maintenance cost recovery)

Non TAMUG/TAMU Rates

- \$6500 per 24hr day (Includes: boat rental, fuel for 24hrs at cruise speed of 15kts, food for 12, crew, maintenance cost recovery) (A cook is an extra \$300 per day) MOB-DE-MOB \$275 per hour.
- \$350 per hour for offshore day trip (10hr min, includes, fuel, boat rental, food (Lunch), crew, maintenance cost recovery,)
- \$275 per hour inshore trip (1hr min, includes, fuel, boat rental, crew, maintenance cost recovery)



Booking the R/V Trident for Research Expeditions:

- Determine dates desired for trip
- Check availability with Vessel Ops coordinator
- Confirm dates and establish tentative schedule
- Fill out a voyage plan and submit to Vessel Ops
- If expedition is overnight, every passenger must fill out a Health Survey Questionnaire
- Confirm Voyage itinerary and complete booking with vessel operations









SCHEDULING AND RESERVING THE R/V TRIDENT

How to get started:

Step 1: Check vessel schedule at the following link click here

Step 2: Log into SchoolDude. Once on the SchoolDude site click the calendar tab, then click the drop down menu that says select location, make sure it reads "organization wide" and click refresh calendar. Determine the desired date.

Step 3: Once you have determined that the date and vessel you want is available click the following link: RESERVE THE R/V TRIDENT

If the screen asks for a organization account # enter 910832403

Step 4: Fill out the requestor information and read the directions on the request page.

Step 5: After the time is determined a voyage plan must be completed and submitted at least 2 weeks in advance to vessel operations. Voyage Plan forms can be <u>found here</u>. The Voyage Plan Guide can be <u>found here</u> to help design an expedition.

For questions about filling out the request form please email Morgan Mills at millsm@tamug.edu







Checking Availability:





Vessel Schedules.html

You can Select SchoolDude.com link from TAMUG's Waterfront Operations website or go directly to SchoolDude.com via the web address below.

Waterfront Operations Website https://www.tamug.edu/ VesselOperationsOffice/

NOTE: SchoolDude for Waterfront Operations is Not the same SchoolDude login we use for TAMUG Facilities requests.

SchoolDude.com web address td.schooldude.com

User ID: BoatTrips Password: aggies

Select the Calendar Tap at the top!!

Warning: This is not the Calendar to look

Warning: This is not the Calendar to look at yet

1. Select dropdown box: Location

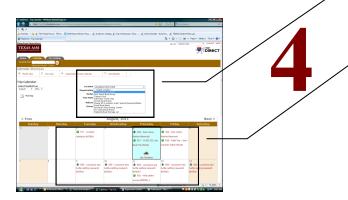
Select: **ORGANIZATION WIDE**

3. Click: **refresh calendar** button at bottom

This is now the Calendar to look at for vessel availability!!

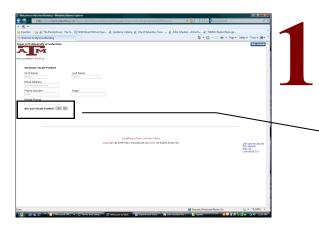
Once you have determined the date and vessel you want is available, click the following link to reserve your vessel:

https://www.myschoolbuilding.com/ myschoolbuilding/msbdefault.asp? frompage=/myschoolbuilding/ mytriprequestiframe.asp









To Reserve a Vessel

https://www.myschoolbuilding.com/ myschoolbuilding/msbdefault.asp?frompage=/ myschoolbuilding/mytriprequestiframe.asp

The form should 'Auto fill' most fields for you, please follow directions

Select "Yes" is your Auto Fill is correct, if the name auto filled is not you please select "No" and follow directions.

2

Section 1 (Booked By): Fill in requestors contact information. (It should be Auto Filled already)

Section 2 (Booking Details): Trip Name:(i.e.) MARB 3hr Harbor Tour, Trip Destination:(i.e.) Galveston Harbor Location: the departure location (i.e.) TAMUG Small Boat Basin, Organization: department (i.e.)Sea Camp, Trip Package: choose one from the drop down menu (i.e.)Harbour Tour 1hr,

Section 3 (Transportation Type): Click on the boat icon, it will turn to an "OK" icon.

Section 4 (Trip Contact): Please fill out the contact information for the person who is requesting the trip.

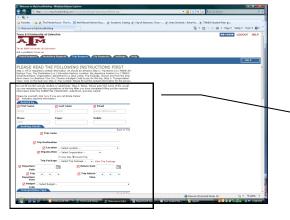
Section 5 (Attendees): Please indicate the number of people attending the trip. <u>Do not fill out the cost per student or adult fields.</u>

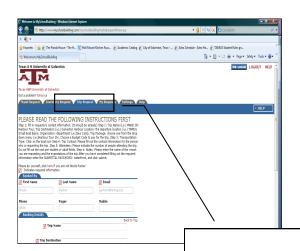
Section 6 (Notes): Please enter the name of the vessel you are requesting and the expectations of the trip.

Section 7 (Security): SUBMITTAL PASSWORD is: **waterfront**, and click submit.

You WILL receive an email confirmation of each successful vessel booking.

If you did not receive a confirmation then no reservation has been made





Managing your requests

You can manage and review your vessel requests at the "My Requests" tab You can manage how you are notified of your vessel requests at the "Settings" tab





FILING A VOYAGE PLAN:

A voyage plan must be filed with vessel operations no later than 2 weeks prior to the departure of the approved trip.

Each person aboard the vessel overnight must fill out the Trident Health Questionnaire found here.

Trident Voyage Planning guide can be found <u>here</u>. Trident Voyage Planning form can be found <u>here</u>.

THE VOYAGE PLAN MUST BE SUBMITTED NO LATER THAN 2 WEEKS PRIOR TO APPROVED VOYAGE DEPARTURE.

	R/V Trident Voyage Plan	Submit For
	Date: Principal Investigator: Chief Scientist: Phone/Fax: Voyage Title: Requested date and time of loading: Requested date and time of departure from port: on SAFETY LECTURE AND FIRE DRILL WILL START AT – SHI	
1: PROVIDE A CHART LISTING LOCATIONS THAT THE EXPEDITION WILL PLAN ON VISITING. LIST A DETAILED TIMELINE OF THE DESIRED ACTION TO BE TAKEN AT EACH SITE. 2: INCLUDE A DETAILED DIVE PLAN IF DIVING. DIVE PLAN HERE.	Requested date and time of return to port: On Requested date and time of off-loading: YOU MUST OFF-LOAD WITHIN 24 HOURS OF RETURNING TO PORT Attach track chart showing station locations and coordinates, as per instructions on pag Voyage manual. Please provide detailed information on each station's activities. Attach separate sheets in Please estimate time on each station:	ge 3 of the
3: PROVIDE AND ATTACH A DETAILED MANIFEST OF EQUIPMENT BEING BROUGHT ABOARD. INCLUDE DIMENSIONS AND WEIGHT FOR EACH ITEM.	List the equipment and gear that will be brought aboard. For large items give the size a Attach separate sheets if necessary:	nd weight.





4: IT IS IMPORTANT TO INCLUDE A DETAILED LIST OF ALL CHEMICALS OR RADIOACTIVE SUBSTANCES THAT ARE PLANNED TO BE BROUGHT ONTO THE VESSEL. INCLUDE MSDS SHEETS FOR EACH AND THE QUANTITY OF EACH SUBSTANCE.

BROUGHT ONTO THE VESSEL.

R/V Trident Voyage Plan


List ALL chemicals brought aboard. Include type, quantity, and attach Material Safety Data Sheets for each:

NOTE: BRING ONLY THE QUANTITY OF CHEMICALS THAT YOU NEED. EXCESSIVE AMOUNTS SHOULD BE AVOIDED. PACKAGE EACH IN BREAK-PROOF CONTAINERS IF POSSIBLE. NOTE: UPON RETURN TO PORT, WASTE CHEMICALS SHOULD BE PROPERLY PACKAGED. LABELED, AND DISPOSED OF ACCORDING TO THE TEXAS A&M UNIVERSITY AT GALVESTON'S HAZARDOUS CHEMICAL WASTE MANAGEMENT PLAN. LIST THE EQUIPMENT ON THE List all radioactive materials. Include volume, total activity, and chemical form of the isotope. Use VESSEL NEEDED FOR THE OPERof radioisotopes must be discussed with the ship's master prior to the cruise and approved by the TAMUG Safety Coordinator: ATIONS DURING THE EXPEDI-TION. LOOK AT THE AVAILABLE EQUIPMENT WITHIN THE VOYAGE PLANNING MANUAL List deck equipment that will be needed at each station: EXPLAIN THE EXTENT OF YOUR POWER AND WATER Water and Power needs: NEEDS FOR EQUIPMENT BEING

SEE <u>VOYAGE PLANNING MANUAL</u> FOR A DETAILED BREAKDOWN OF REQUIRMENTS







SEE <u>VOYAGE PLANNING MANUAL</u> FOR A DETAILED BREAKDOWN OF REQUIRMENTS

EACH PERSON ABOARD THE VESSEL OVERNIGHT MUST FILL OUT THE TRIDENT HEALTH QUESTIONNAIRE FOUND HERE.

THIS MUST BE SUBMITTED 2 WEEKS PRIOR

SUBMIT THE COMPLETED FORMS TO BROWNS@TAMUG.EDU





DETAILED BREAKDOWN OF A VOYAGE PLAN:

- 1. Station locations: A. a page size track chart showing your station locations, B. a list of the coordinates for each station along with a number and/or letter code identification that can be followed and logged by the watch officer, and C. all transits should be planned for at a speed of 15 knots. Realistic estimates of time on planned stations should be provided.
- 2. A list of shipboard activities that will be performed at each station. (Including Diving)
- 3. A list of gear and equipment that will be brought aboard, with dimensions and weights given for large items (over 50lbs).
- 4. A list of chemicals including type, quantity, and material safety data sheets (MSDS) for each chemical and radioisotope that will be brought aboard. Note: For safety reasons it is advised that only the quantity of chemical needed be brought aboard. Each chemical must be packaged in a -proof container such as plastic or Teflon. Glass packaging is allowed only if for analytical purposes no other container is suitable. If chemicals are transported in glass containers, they must be secured in shockproof metal containers. If you have further questions regarding these requirements, please contact Steve Brown at Browns@tamug.edu. Chemical spill kits and absorbent materials must be provided by the scientific party in quantities that are sufficient to deal with the chemicals brought aboard. Rules and regulations for use of radioisotopes aboard ship are outlined in Appendix 3 of the Voyage Planning Manual.
- 5. A list of deck equipment that will be needed for each station.
- 6. A list of shared scientific gear (ship's gear) needed and quantities of each.
- 7. Requirements for shipboard equipment.
- 8. Number, names, titles, and sex of all individuals in scientific party, indicating whether the numbers will change and the dates that the numbers will vary during the cruise. Indicate if any members of the scientific party have known significant medical conditions for which they might require unique assistance (e.g., extreme allergies, required medication, etc.). R/V Trident Voyage Planning Manual Page 9 of 43





VOYAGE PLAN CONTINUED:

- 9. Name of Chief Scientist and phone number for contact prior to the cruise. It is expected that the Chief Scientist will have had previous seagoing experience.
- 10. Written permission must be obtained from the U.S. Coast Guard before any buoys, floats, or other equipment, either surface or sub-surface, will be left in the water. A copy of this written permission must be made available to the Master prior to departure.
- 11. If trawling will be performed, a copy of the sampling permit must be provided with the Voyage plan.
- 12. If Diving a copy of the approved dive plan must be provided to the vessel master prior to departure. TAMUG Dive Safety Manual
- 13. Any voyage participant who will be on the vessel overnight must fill out a Medical and Health Survey (Appendix 3) prior to the cruise. This survey must be given to the Master at the start of the cruise. The information in the survey will be protected according to Texas A&M University at Galveston HIPAA standards as indicated on the survey.
- 14. Any voyage participant who will be on the vessel must fill out a Liability Waiver (Appendix 6) prior to the cruise.

SEND VOYAGE PLAN, CHART, AND WORK SCHEDULE ON STATION TO: browns@tamug.edu subject line: R/V Trident Voyage Plan

THE VOYAGE PLAN MUST BE SUBMITTED

NO LATER THAN 2 WEEKS PRIOR TO

APPROVED VOYAGE DEPARTURE.





Vessel Operations Frequently Asked Questions:

Do they have to wear special shoes or any other clothing restrictions?

Yes. Closed toed shoes are required when aboard a TAMUG vessel. Otherwise, work appropriate clothing required while conducting operations

What kinds of equipment or facilities (for people or science) are on board?

The Trident has no supplies on it as of 06/01/2015 it has a marine head and air conditioned main salon

What kinds of samples can we get?

That would have to be dependent on the equipment you have to gather samples

Is there refrigeration or can we bring ice chests for samples?

There is refrigeration and freezer on the Trident for food,. You must bring ice chests for transport and storage of samples.

Can we bring computer(s) and get internet access?

Computers yes, Internet access no. Would recommend a laptop and air card with a battery backup.

Can you supply us with maps that tell us what we are looking at, or should we just plan to use Google, etc? We will look into this on a case by case basis

Are there any tables or other flat surfaces where people could look at charts/maps or write in their journals? Yes there are flat surfaces for writing and charting.

Will these boats have gps and be able to send/print a record of where we go? GPS yes, printable no

How many people can I take with me?

The Trident will be able to carry 44.

Can I come back after dark?

The Trident is capable of working at night.

How do I reserve a vessel?

Vessel Operations webpage, check vsl schedules, etc...

Can we bring guests?

Guests are required to sign Liability Waiver.

Are life jackets required?

On the larger Coast Guard inspected vessel(s) lifejackets are not required to be worn, unless working with equipment over the side of the vessel, or directed by the captain

How long will a trip to the Port of Houston and back take?

That will have to be answered on a case by case basis. Depends on Boat and where in port and current weather conditions

Can I travel to a site, dock, and have people spend night in hotel or camping on shore, then return the next day? Yes, but depends on site, MESSO is not responsible for accommodations, crew will need to be accommodated as well at the cost of the renter.





Have Questions? Please Contact:

Vessel Operations Office

Texas A&M University at Galveston

Phone: 409-740-4804 vesselops@tamug.edu

Vessel Operations Office

P.O.Box 1675 Galveston, TX 77553-1675

If you would like to request a reschedule or cancelation please email Morgan Mills at: millsm@tamug.edu



